





CERTIFICATE OF ANALYSIS

License #: 0000020LCVT89602592

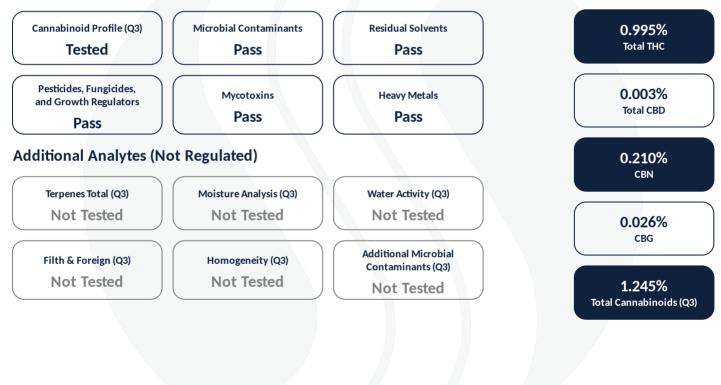
WYLD MED Elderberry 1000mg THC : 200mg CBN

Batch #: AZ MED EB B107 Strain: Indica Parent Batch #: 240408-002SG Production Method: Coconut Oil Harvest Date: 12/27/2023 Received: 06/18/2024 Sample ID: 2406SMAZ0800.2434 Amount Received: 101.7 g Sample Type: Soft Chew Sample Collected: 06/18/2024 11:48:00 Manufacture Date: 06/17/2024 Published: 06/21/2024



COMPLIANCE FOR RETAIL

Regulated Analytes



Ahmed Munshi

Technical Laboratory Director

AMunshi

Smithers CTS Arizona LLC 734 W Highland Avenue, 2nd Floor Phoenix, AZ 85013 (602) 806-6930





Certificate: 6655



CERTIFICATE OF ANALYSIS

License #: 00000020LCVT89602592

Cannabino	id Profile	Sample Prep	Sample Analysis
Cannabino	lu i fonic	Batch Date: 06/19/2024 SOP: 418.AZ	Date: 06/20/2024 SOP: 417.AZ - HPLC
HPLC	Tested	Batch Number: 1529	Sample Weight: 1.008 g Volume: 10 mL

CBC CBD	0.006	0.019	2					
CBD	0.006			ND	ND	ND	ND	
		0.019	2	0.003	0.030	0.152	3.048	
CBDA	0.006	0.019	2	<loq< td=""><td><loq< td=""><td><loq< td=""><td><loq< td=""><td></td></loq<></td></loq<></td></loq<></td></loq<>	<loq< td=""><td><loq< td=""><td><loq< td=""><td></td></loq<></td></loq<></td></loq<>	<loq< td=""><td><loq< td=""><td></td></loq<></td></loq<>	<loq< td=""><td></td></loq<>	
CBDV	0.006	0.019	2	ND	ND	ND	ND	
CBG	0.006	0.019	2	0.026	0.261	1.326	26.518	
CBGA	0.006	0.019	2	0.002	0.023	0.117	2.337	
CBN	0.006	0.019	2	0.210	2.101	10.673	213.462	
d8-THC	0.006	0.019	2	ND	ND	ND	ND	
d9-THC	0.006	0.019	2	0.995	9.946	50.526	1010.514	
THCA	0.006	0.019	2	ND	ND	ND	ND	
THCV	0.006	0.019	2	0.009	0.092	0.467	9.347	

Cannabinoid Totals	Actual % (w/w)	mg/g	mg/serving	mg/package	Qualifier
Total THC	0.995	9.946	50.526	1010.514	
Total CBD	0.003	0.030	0.152	3.048	
Total Cannabinoids	1.245	12.453	63.261	1265.225	Q3

Total THC = THC + (0.877 x THCA) and Total CBD = CBD + (0.877 x CBDA) ND = Not Detected, NT = Not Tested, <LOQ = Below Limit of Quantitation Serving Weight: 5.08 None; Servings/Package: 20

Ahmed Munshi

Technical Laboratory Director

AMMunshi

Smithers CTS Arizona LLC 734 W Highland Avenue, 2nd Floor Phoenix, AZ 85013 (602) 806-6930



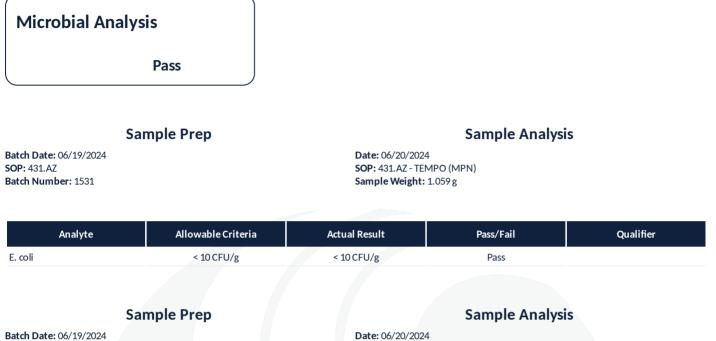


Certificate: 6655



CERTIFICATE OF ANALYSIS

License #: 0000020LCVT89602592



SOP: 406.AZ - qPCR (MG)

Sample Weight: 1.095 g

Batch Date: 06/19/2024 SOP: 406.AZ Batch Number: 1530

Analyte	Allowable Criteria	Actual Result	Pass/Fail	Qualifier
Imonella	Not Detected in One Gram	Not Detected in One Gram	Pass	

Ahmed Munshi

Technical Laboratory Director

AMMunshi

Smithers CTS Arizona LLC 734 W Highland Avenue, 2nd Floor Phoenix, AZ 85013 (602) 806-6930





Certificate: 6655



CERTIFICATE OF ANALYSIS

License #: 00000020LCVT89602592

Residual Solve	nts	Sample Prep	Sample Analysis	
Residual Solve	1115	Batch Date: 06/19/2024 SOP: 405.AZ	Date: 06/20/2024 SOP: 405.AZ - HS-GC-MS	
HS-GC-MS Pass		Batch Number: 1532	Sample Weight: 0.055 g	

Analyte	LOD / LOQ (ppm)	Dil.	Action Limit (ppm)	Results (ppm)	Qualifier	Analyte	LOD / LOQ (ppm)	Dil.	Action Limit (ppm)	Results (ppm)	Qualifier
Acetone	60 / 182	1	1000	ND		Heptane	304 / 909	1	5000	ND	
Acetonitrile	25 / 75	1	410	ND		Hexanes	44 / 132	1	290	ND	
Benzene	0.13 / 0.36	1	2	ND		lsopropyl acetate	304 / 909	1	5000	ND	
Butanes	151/455	1	5000	ND		Methanol	182 / 545	1	3000	ND	
Chloroform	4 / 11	1	60	ND		Pentanes	304 / 909	1	5000	ND	
Dichloromethane	36 / 109	1	600	ND		2-Propanol (IPA)	304 / 909	1	5000	ND	
Ethanol	304 / 909	1	5000	ND		Toluene	55 / 162	1	890	ND	
Ethyl acetate	304 / 909	1	5000	ND		Xylenes	264 / 789	1	2170	ND	
Ethyl ether	304 / 909	1	5000	ND							

Ahmed Munshi

Technical Laboratory Director

AMMunshi

Smithers CTS Arizona LLC 734 W Highland Avenue, 2nd Floor Phoenix, AZ 85013 (602) 806-6930





Certificate: 6655



CERTIFICATE OF ANALYSIS

License #: 0000020LCVT89602592

Heavy Metals	2	Sample Prep	Sample Analysis
	-	Batch Date: 06/19/2024 SOP: 428.AZ	Date: 06/21/2024 SOP: 428.AZ - ICP-MS
ICP-MS	Pass	Batch Number: 1535	Sample Weight: 0.226 g Volume: 6 mL

Analyte	LOD (ppm)	LOQ (ppm)	Dil.	Action Limit (ppm)	Results (ppm)	Qualifier
Arsenic	0.018	0.177	10	0.4	ND	
Cadmium	0.018	0.177	10	0.4	ND	
Lead	0.018	0.443	10	1	<loq< td=""><td></td></loq<>	
Mercury	0.018	0.088	10	0.2	ND	

Mycotoxin A	nalysis
LC-MS/MS	Pass

Sample Prep Batch Date: 06/20/2024 SOP: 432.AZ Batch Number: 1537

Sample Analysis

Date: 06/21/2024 SOP: 424.AZ - LC-MS/MS Sample Weight: 0.589 g Volume: 12.5 mL

Analyte	LOD (ppb)	LOQ (ppb)	Dil.	Action Limit (ppb)	Results (ppb)	Qualifier
Total Aflatoxins	3.40	8.49	1	20	ND	L1
Aflatoxin B1	3.40	8.49	1		ND	11
Aflatoxin B2	3.40	8.49	1		ND	
Aflatoxin G1	3.40	8.49	1		ND	11
Aflatoxin G2	3.40	4.24	1		ND	I1, L1
Ochratoxin A	8.49	8.49	1	20	ND	I1, R1

Ahmed Munshi

Technical Laboratory Director

AMMunshi

Smithers CTS Arizona LLC 734 W Highland Avenue, 2nd Floor Phoenix, AZ 85013 (602) 806-6930





Certificate: 6655



CERTIFICATE OF ANALYSIS

License #: 0000020LCVT89602592

Pesticides, Fungicides, and **Growth Regulators** Pass

LC-MS/MS

Sample Prep

Batch Date: 06/20/2024 SOP: 432.AZ Batch Number: 1537

Sample Analysis

Date: 06/21/2024 SOP: 424.AZ - LC-MS/MS Sample Weight: 0.589 g Volume: 12.5 mL

Analyte	LOD / LOQ (ppm)	Dil.	Action Limit (ppm)	Results (ppm)	Qualifier	Analyte	LOD / LOQ (ppm)	Dil.	Action Limit (ppm)	Results (ppm)	Qualifier
Abamectin B1a	0.070/0.212	1	0.5	ND	11	Hexythiazox	0.142 / 0.424	1	1	ND	
Acephate	0.057 / 0.170	1	0.4	ND		Imazalil	0.028 / 0.085	1	0.2	ND	
Acetamiprid	0.028 / 0.085	1	0.2	ND		Imidacloprid	0.057 / 0.170	1	0.4	ND	
Aldicarb	0.057 / 0.170	1	0.4	ND		Kresoxim-methyl	0.057 / 0.170	1	0.4	ND	
Azoxystrobin	0.028 / 0.085	1	0.2	ND		Malathion	0.028 / 0.085	1	0.2	ND	
Bifenazate	0.028 / 0.085	1	0.2	ND		Metalaxyl	0.028 / 0.085	1	0.2	ND	
Bifenthrin	0.028 / 0.085	1	0.2	ND		Methiocarb	0.028 / 0.085	1	0.2	ND	L1 M1
Boscalid	0.057 / 0.170	1	0.4	ND		Methomyl	0.057 / 0.170	1	0.4	ND	
Carbaryl	0.028 / 0.085	1	0.2	ND		Myclobutanil	0.028 / 0.085	1	0.2	ND	
Carbofuran	0.028 / 0.085	1	0.2	ND		Naled	0.070 / 0.212	1	0.5	ND	
Chlorantraniliprole	0.028 / 0.085	1	0.2	ND		Oxamyl	0.142 / 0.424	1	1	ND	
Chlorfenapyr	0.142 / 0.424	1	1	ND	R1	Paclobutrazol	0.057 / 0.170	1	0.4	ND	L1 M1
Chlorpyrifos	0.028 / 0.085	1	0.2	ND		Permethrins	0.028 / 0.085	1	0.2	ND	
Clofentezine	0.028 / 0.085	1	0.2	ND		Phosmet	0.028 / 0.085	1	0.2	ND	
Cyfluthrin	0.142 / 0.424	1	1	ND		Piperonyl Butoxide	0.283 / 0.849	1	2	ND	
Cypermethrin	0.142 / 0.424	1	1	ND		Prallethrin	0.028 / 0.085	1	0.2	ND	
Daminozide	0.142 / 0.424	1	1	ND		Propiconazole	0.057 / 0.170	1	0.4	ND	
Diazinon	0.028 / 0.085	1	0.2	ND		Propoxur	0.028 / 0.085	1	0.2	ND	
Dichlorvos	0.014 / 0.042	1	0.1	ND		Pyrethrins	0.119 / 0.356	1	1	ND	
Dimethoate	0.028 / 0.085	1	0.2	ND		Pyridaben	0.028 / 0.085	1	0.2	ND	
Ethoprophos	0.028 / 0.085	1	0.2	ND		Spinosad	0.028 / 0.085	1	0.2	ND	
Etofenprox	0.057 / 0.170	1	0.4	ND		Spiromesifen	0.028 / 0.085	1	0.2	ND	
Etoxazole	0.028 / 0.085	1	0.2	ND		Spirotetramat	0.028 / 0.085	1	0.2	ND	
Fenoxycarb	0.028 / 0.085	1	0.2	ND		Spiroxamine	0.057 / 0.170	1	0.4	ND	
Fenpyroximate	0.057 / 0.170	1	0.4	ND		Tebuconazole	0.057 / 0.170	1	0.4	ND	
Fipronil	0.057 / 0.170	1	0.4	ND		Thiacloprid	0.028 / 0.085	1	0.2	ND	
Flonicamid	0.142 / 0.424	1	1	ND		Thiamethoxam	0.028 / 0.085	1	0.2	ND	
Fludioxonil	0.057 / 0.170	1	0.4	ND		Trifloxystrobin	0.028 / 0.085	1	0.2	ND	

Ahmed Munshi

Technical Laboratory Director

AMMunshi

Smithers CTS Arizona LLC 734 W Highland Avenue, 2nd Floor Phoenix, AZ 85013 (602) 806-6930







CERTIFICATE OF ANALYSIS

License #: 0000020LCVT89602592

Certificate: 6655

Qualifier Legend

- B1 The target analyte detected in the calibration is at or above the limit of quantitation, but the sample result for potency testing, is below the limit of quantitation.
- B2 The target analyte detected in the calibration blank, or the method blank is at or above the limit of quantitation, but the sample result when testing for pesticides, fungicides, herbicides, growth regulators, heavy metals, or residual solvents, is below the maximum allowable concentration for the analyte.
- D1 The limit of quantitation and the sample results were adjusted to reflect sample dilution.
- 1 The relative intensity of a characteristic ion in a sample analyte exceeded the acceptance with respect to the reference spectra, indicating interference.
- When testing for pesticides, fungicides, herbicides, growth regulators, heavy metals, or residual solvents, the percent recovery of a laboratory control sample is greater than the acceptance limits, but the sample's target analytes were not detected above the maximum allowable concentrations for the analytes in the sample.
- M1 The recovery from the matrix spike was high, but the recovery from the laboratory control sample was within acceptance criteria.
- M2 The recovery from the matrix spike was low, but the recovery from the laboratory control sample was within acceptance criteria.
- M3 The recovery from the matrix spike was unusable because the analyte concentration was disproportionate to the spike level, but the recovery from the laboratory control sample was within acceptance criteria.
- M4 The analysis of a spiked sample required a dilution such that the spike recovery calculation does not provide useful information, but the recovery from the associated laboratory control sample was within acceptance criteria.
- M5 The analyte concentration was determined by the method of standard addition, in which the standard is added directly to the aliquots of the analyzed sample.
- M6 A description of the variance is described in the final report of testing according to R9-17-404.06(B)(3)(d)(ii).
- **Q1** Sample integrity was not maintained.
- Q2 The sample is heterogeneous, and sample homogeneity could not be readily achieved using routine laboratory practices.
- Q3 Testing result is for informational purposes only and cannot be used to satisfy dispensary testing requirements in R9-17-317.01(A) or labeling requirem
- R1 The relative percent difference for the laboratory control sample and duplicate exceeded the limit, but the recovery was within acceptance criteria.
- R2 The relative percent difference for a sample and duplicate exceeded the limit.
- V1 The recovery from continuing calibration verification standards exceeded the acceptance limits, but the sample's target analytes were not detected above the maximum allowable for the analytes in the sample.

Cultivated By: 00000057DCHF00477864 Manufactured By: 00000116DCJL00597353

Disclaimer: Using marijuana during pregnancy could cause birth defects or other health issues to your unborn child.

Ahmed Munshi

Technical Laboratory Director

AMMunshi

Smithers CTS Arizona LLC 734 W Highland Avenue, 2nd Floor Phoenix, AZ 85013 (602) 806-6930





Northwest Confections Arizona

Batch #: AZ MED EB B107

License #: 00000116DCJL00597353 Sample ID: 2406SMAZ0800.2434

7139 E 22nd St Tucson, AZ 85710

Certificate: 6655

Notes: Rush



CERTIFICATE OF ANALYSIS License #: 00000020LCVT89602592

Ahmed Munshi

Technical Laboratory Director

AMMunshi

Smithers CTS Arizona LLC 734 W Highland Avenue, 2nd Floor Phoenix, AZ 85013 (602) 806-6930









CERTIFICATE OF ANALYSIS

License #: 00000020LCVT89602592

iLAVA Hybrid Blend Delta 9 Distillate

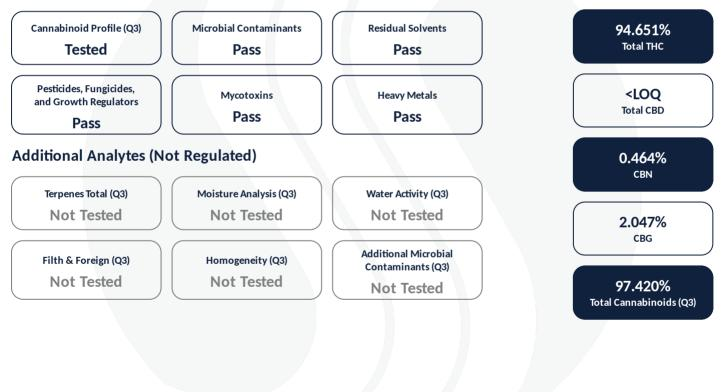
Batch #: 240408-002SG Strain: Hybrid Parent Batch #: Production Method: Alcohol Harvest Date: 12/27/2023 Received: 04/09/2024

Sample ID: 2404SMAZ0490.1485 Amount Received: 14 g Sample Type: Distillate Sample Collected: 04/09/2024 10:54:00 Manufacture Date: 04/08/2024 Published: 05/06/2024



COMPLIANCE FOR RETAIL

Regulated Analytes



Ahmed Munshi

Technical Laboratory Director

AMunshi

Smithers CTS Arizona LLC 734 W Highland Avenue, 2nd Floor Phoenix, AZ 85013 (602) 806-6930









CERTIFICATE OF ANALYSIS

License #: 00000020LCVT89602592

Cannabino	id Profile	Sample Prep	Sample Analysis
Cannabino		Batch Date: 04/10/2024 SOP: 418.AZ	Date: 04/10/2024 SOP: 417.AZ - HPLC
HPLC	Tested	Batch Number: 1175	Sample Weight: 0.0426 g Volume: 40 mL

Analyte	LOD (mg/g)	LOQ (mg/g)	Dil.	Actual % (w/w)	mg/g	Qualifier
CBC	0.605	1.835	2	ND	ND	
CBD	0.605	1.835	2	<loq< td=""><td><loq< td=""><td></td></loq<></td></loq<>	<loq< td=""><td></td></loq<>	
CBDA	0.605	1.835	2	ND	ND	
CBDV	0.605	1.835	2	ND	ND	
CBG	0.605	1.835	2	2.047	20.468	
CBGA	0.605	1.835	2	ND	ND	
CBN	0.605	1.835	2	0.464	4.637	
d8-THC	0.605	1.835	2	ND	ND	
d9-THC	0.605	1.835	2	94.651	946.511	
THCA	0.605	1.835	2	ND	ND	
THCV	0.605	1.835	2	0.258	2.584	

Cannabinoid Totals	Actual % (w/w)	mg/g	Qualifier
Total THC	94.651	946.511	
Total CBD	<loq< td=""><td><loq< td=""><td></td></loq<></td></loq<>	<loq< td=""><td></td></loq<>	
Total Cannabinoids	97.420	974.199	Q3

Total THC = THC + (0.877 x THCA) and Total CBD = CBD + (0.877 x CBDA) ND = Not Detected, NT = Not Tested, <LOQ = Below Limit of Quantitation

Ahmed Munshi

Technical Laboratory Director

AMMunshi

Smithers CTS Arizona LLC 734 W Highland Avenue, 2nd Floor Phoenix, AZ 85013 (602) 806-6930





Certificate: 5855



CERTIFICATE OF ANALYSIS

License #: 0000020LCVT89602592

Microbial Ana	Ilysis Pass			
Batch Date: 04/10/2024 SOP: 431.AZ Batch Number: 1177	Sample Prep	Date: 04/11/2024 SOP: 431.AZ - TEMP Sample Weight: 1.0		
Analyte	Allowable Criteria	Actual Result	Pass/Fail	Qualifier
E. coli	< 100 CFU/g	< 100 CFU/g	Pass	
Batch Date: 04/10/2024 SOP: 406.AZ Batch Number: 1178	Sample Prep	Date: 04/11/2024 SOP: 406.AZ - qPCR Sample Weight: 1.0		
Analyte	Allowable Criteria	Actual Result	Pass/Fail	Qualifier
Salmonella	Not Detected in One Gram	Not Detected in One Gram	Pass	
Batch Date: 04/10/2024 SOP: 406.AZ Batch Number: 1178	Sample Prep	Date: 04/11/2024 SOP: 406.AZ - qPCR Sample Weight: 1.0		
Analyte	Allowable Criteria	Actual Result	Pass/Fail	Qualifier
Aspergillus flavus	Not Detected in One Gram	Not Detected in One Gram	Pass	

Analyte	Allowable Criteria	Actual Result	Pass/Fail	Qualifier
Aspergillus flavus	Not Detected in One Gram	Not Detected in One Gram	Pass	
Aspergillus fumigatus	Not Detected in One Gram	Not Detected in One Gram	Pass	
Aspergillus niger	Not Detected in One Gram	Not Detected in One Gram	Pass	
Aspergillus terreus	Not Detected in One Gram	Not Detected in One Gram	Pass	

Ahmed Munshi

Technical Laboratory Director

AMMunshi

Smithers CTS Arizona LLC 734 W Highland Avenue, 2nd Floor Phoenix, AZ 85013 (602) 806-6930







CERTIFICATE OF ANALYSIS

License #: 00000020LCVT89602592

Certificate: 5855

Residual Solv	ents	Sample Prep	Sample Analysis	Sample Analysis				
Residual Solv	CIICS	Batch Date: 04/09/2024 SOP: 405.AZ	Date: 04/10/2024 SOP: 405.AZ - HS-GC-MS					
HS-GC-MS	Pass	Batch Number: 1165	Sample Weight: 0.0545 g					
		Action	Action					

Analyte	LOD / LOQ (ppm)	Dil.	Action Limit (ppm)	Results (ppm)	Qualifier	Analyte	LOD / LOQ (ppm)	Dil.	Action Limit (ppm)	Results (ppm)	Qualifier
Acetone	61/183	1	1000	ND		Heptane	306 / 917	1	5000	ND	
Acetonitrile	26 / 75	1	410	ND		Hexanes	44 / 133	1	290	ND	
Benzene	0.13 / 0.37	1	2	ND		lsopropyl acetate	306 / 917	1	5000	ND	
Butanes	152 / 459	1	5000	ND		Methanol	183 / 550	1	3000	ND	
Chloroform	4/11	1	60	ND		Pentanes	306 / 917	1	5000	ND	
Dichloromethane	37 / 110	1	600	ND		2-Propanol (IPA)	306 / 917	1	5000	ND	
Ethanol	306 / 917	1	5000	ND		Toluene	55 / 163	1	890	ND	
Ethyl acetate	306 / 917	1	5000	ND		Xylenes	266 / 796	1	2170	ND	
Ethyl ether	306 / 917	1	5000	ND							

Ahmed Munshi

Technical Laboratory Director

AMMunshi

Smithers CTS Arizona LLC 734 W Highland Avenue, 2nd Floor Phoenix, AZ 85013 (602) 806-6930





Certificate: 5855



CERTIFICATE OF ANALYSIS

License #: 0000020LCVT89602592

Heavy Metals		Sample Prep	Sample Analysis		
		Batch Date: 04/11/2024	Date: 04/11/2024		
		SOP: 428.AZ	SOP: 428.AZ - ICP-MS		
ICP-MS	Pass	Batch Number: 1182	Sample Weight: 0.208 g		
	1 455		Volume: 6 mL		

Analyte	LOD (ppm)	LOQ (ppm)	Dil.	Action Limit (ppm)	Results (ppm)	Qualifier
Arsenic	0.019	0.192	10	0.4	ND	
Cadmium	0.019	0.192	10	0.4	ND	
Lead	0.019	0.481	10	1	ND	
Mercury	0.019	0.096	10	0.2	ND	

Mycotoxin A	nalysis
LC-MS/MS	Pass

Sample Prep Batch Date: 04/10/2024 SOP: 432.AZ Batch Number: 1173

Sample Analysis

Date: 04/11/2024 SOP: 424.AZ - LC-MS/MS Sample Weight: 0.564 g Volume: 12.5 mL

Analyte	LOD (ppb)	LOQ (ppb)	Dil.	Action Limit (ppb)	Results (ppb)	Qualifier
Total Aflatoxins	3.55	0.76	1	20	ND	M2 R1
Aflatoxin B1	3.55	8.87	1		ND	R1
Aflatoxin B2	3.55	8.87	1		ND	11
Aflatoxin G1	3.55	8.87	1		ND	M2
Aflatoxin G2	3.55	4.43	1		ND	M2
Ochratoxin A	8.87	8.87	1	20	ND	11

Ahmed Munshi

Technical Laboratory Director

AMMunshi

Smithers CTS Arizona LLC 734 W Highland Avenue, 2nd Floor Phoenix, AZ 85013 (602) 806-6930





Certificate: 5855

Pesticides, Fungicides, and **Growth Regulators** Pass

LC-MS/MS

Sample Prep

Batch Date: 04/10/2024 SOP: 432.AZ Batch Number: 1173



CERTIFICATE OF ANALYSIS

License #: 0000020LCVT89602592

Sample Analysis

Date: 04/11/2024 SOP: 424.AZ - LC-MS/MS Sample Weight: 0.564 g Volume: 12.5 mL

Analyte	LOD / LOQ (ppm)	Dil.	Action Limit (ppm)	Results (ppm)	Qualifier	Analyte	LOD / LOQ (ppm)	Dil.	Action Limit (ppm)	Results (ppm)	Qualifier
Abamectin B1a	0.074 / 0.222	1	0.5	ND	M2	Hexythiazox	0.148 / 0.443	1	1	ND	M2
Acephate	0.059 / 0.177	1	0.4	ND		Imazalil	0.029 / 0.089	1	0.2	ND	
Acetamiprid	0.029 / 0.089	1	0.2	ND		Imidacloprid	0.059 / 0.177	1	0.4	ND	
Aldicarb	0.059 / 0.177	1	0.4	ND		Kresoxim-methyl	0.059 / 0.177	1	0.4	ND	M2
Azoxystrobin	0.029 / 0.089	1	0.2	ND		Malathion	0.029 / 0.089	1	0.2	ND	M2
Bifenazate	0.029 / 0.089	1	0.2	ND	M1 V1	Metalaxyl	0.029 / 0.089	1	0.2	ND	
Bifenthrin	0.029 / 0.089	1	0.2	ND	M2 R1	Methiocarb	0.029 / 0.089	1	0.2	ND	M2
Boscalid	0.059 / 0.177	1	0.4	ND	M2	Methomyl	0.059 / 0.177	1	0.4	ND	
Carbaryl	0.029 / 0.089	1	0.2	ND		Myclobutanil	0.029 / 0.089	1	0.2	ND	M2
Carbofuran	0.029 / 0.089	1	0.2	ND		Naled	0.074 / 0.222	1	0.5	ND	M2
Chlorantraniliprole	0.029 / 0.089	1	0.2	ND	M2	Oxamyl	0.148 / 0.443	1	1	ND	
Chlorfenapyr	0.148 / 0.443	1	1	ND	I1, M2	Paclobutrazol	0.059 / 0.177	1	0.4	ND	M2
Chlorpyrifos	0.029 / 0.089	1	0.2	ND	M2	Permethrins	0.029 / 0.089	1	0.2	ND	R1
Clofentezine	0.029 / 0.089	1	0.2	ND	M2	Phosmet	0.029 / 0.089	1	0.2	ND	M2
Cyfluthrin	0.148 / 0.443	1	1	ND	M2	Piperonyl Butoxide	0.295 / 0.887	1	2	ND	M2
Cypermethrin	0.148 / 0.443	1	1	ND	M2	Prallethrin	0.029 / 0.089	1	0.2	ND	
Daminozide	0.148 / 0.443	1	1	ND		Propiconazole	0.059 / 0.177	1	0.4	ND	M2
Diazinon	0.029 / 0.089	1	0.2	ND	M2	Propoxur	0.029 / 0.089	1	0.2	ND	
Dichlorvos	0.015 / 0.044	1	0.1	ND	M2	Pyrethrins	0.124 / 0.371	1	1	ND	
Dimethoate	0.029 / 0.089	1	0.2	ND		Pyridaben	0.029 / 0.089	1	0.2	ND	
Ethoprophos	0.029 / 0.089	1	0.2	ND		Spinosad	0.029 / 0.089	1	0.2	ND	M2
Etofenprox	0.059/0.177	1	0.4	ND	M2	Spiromesifen	0.029 / 0.089	1	0.2	ND	M2
Etoxazole	0.029 / 0.089	1	0.2	ND		Spirotetramat	0.029 / 0.089	1	0.2	ND	
Fenoxycarb	0.029 / 0.089	1	0.2	ND	M2 R1	Spiroxamine	0.059 / 0.177	1	0.4	ND	
Fenpyroximate	0.059 / 0.177	1	0.4	ND	M2	Tebuconazole	0.059 / 0.177	1	0.4	ND	
Fipronil	0.059 / 0.177	1	0.4	ND	11	Thiacloprid	0.029 / 0.089	1	0.2	ND	
Flonicamid	0.148 / 0.443	1	1	ND		Thiamethoxam	0.029 / 0.089	1	0.2	ND	
Fludioxonil	0.059 / 0.177	1	0.4	ND	M2	Trifloxystrobin	0.029 / 0.089	1	0.2	ND	M2

Ahmed Munshi

Technical Laboratory Director

AMMunshi

Smithers CTS Arizona LLC 734 W Highland Avenue, 2nd Floor Phoenix, AZ 85013 (602) 806-6930







CERTIFICATE OF ANALYSIS

License #: 0000020LCVT89602592

Certificate: 5855

Qualifier Legend

- B1 The target analyte detected in the calibration is at or above the limit of quantitation, but the sample result for potency testing, is below the limit of quantitation.
- B2 The target analyte detected in the calibration blank, or the method blank is at or above the limit of quantitation, but the sample result when testing for pesticides, fungicides, herbicides, growth regulators, heavy metals, or residual solvents, is below the maximum allowable concentration for the analyte.
- D1 The limit of quantitation and the sample results were adjusted to reflect sample dilution.
- 1 The relative intensity of a characteristic ion in a sample analyte exceeded the acceptance with respect to the reference spectra, indicating interference.
- When testing for pesticides, fungicides, herbicides, growth regulators, heavy metals, or residual solvents, the percent recovery of a laboratory control sample is greater than the acceptance limits, but the sample's target analytes were not detected above the maximum allowable concentrations for the analytes in the sample.
- M1 The recovery from the matrix spike was high, but the recovery from the laboratory control sample was within acceptance criteria.
- M2 The recovery from the matrix spike was low, but the recovery from the laboratory control sample was within acceptance criteria.
- M3 The recovery from the matrix spike was unusable because the analyte concentration was disproportionate to the spike level, but the recovery from the laboratory control sample was within acceptance criteria.
- M4 The analysis of a spiked sample required a dilution such that the spike recovery calculation does not provide useful information, but the recovery from the associated laboratory control sample was within acceptance criteria.
- M5 The analyte concentration was determined by the method of standard addition, in which the standard is added directly to the aliquots of the analyzed sample.
- M6 A description of the variance is described in the final report of testing according to R9-17-404.06(B)(3)(d)(ii).
- **Q1** Sample integrity was not maintained.
- Q2 The sample is heterogeneous, and sample homogeneity could not be readily achieved using routine laboratory practices.
- Q3 Testing result is for informational purposes only and cannot be used to satisfy dispensary testing requirements in R9-17-317.01(A) or labeling requirem
- R1 The relative percent difference for the laboratory control sample and duplicate exceeded the limit, but the recovery was within acceptance criteria.
- R2 The relative percent difference for a sample and duplicate exceeded the limit.
- V1 The recovery from continuing calibration verification standards exceeded the acceptance limits, but the sample's target analytes were not detected above the maximum allowable for the analytes in the sample.

Cultivated By:

Manufactured By:

Disclaimer: Using marijuana during pregnancy could cause birth defects or other health issues to your unborn child.

Ahmed Munshi

Technical Laboratory Director

AMMunshi

Smithers CTS Arizona LLC 734 W Highland Avenue, 2nd Floor Phoenix, AZ 85013 (602) 806-6930







CERTIFICATE OF ANALYSIS License #: 00000020LCVT89602592

Certificate: 5855

Notes: Distribution Chain: Forever 46 LLC ; Point of Intended Sale: Forever 46 LLC, 46 Wellness LLC

Ahmed Munshi

Technical Laboratory Director

AMMunshi

Smithers CTS Arizona LLC 734 W Highland Avenue, 2nd Floor Phoenix, AZ 85013 (602) 806-6930

